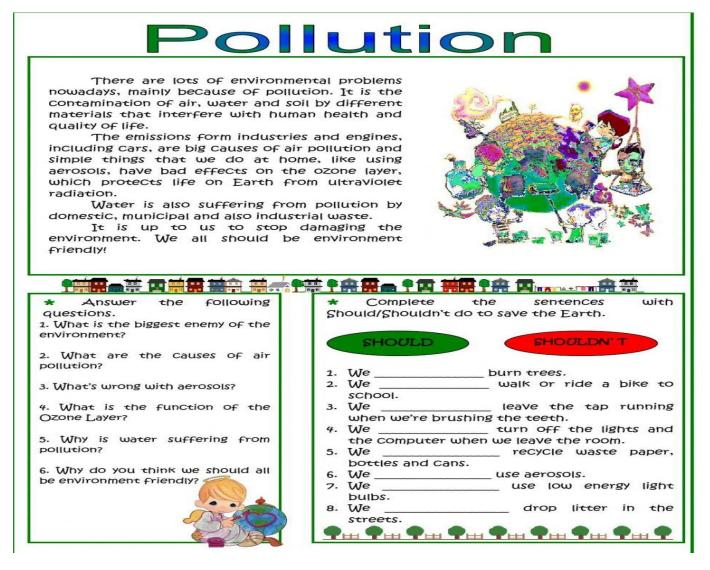
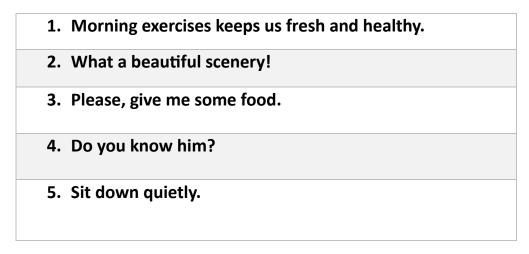


English

Read the comprehension and answer the following questions. Do this in your language notebook and paste this page in language notebook.

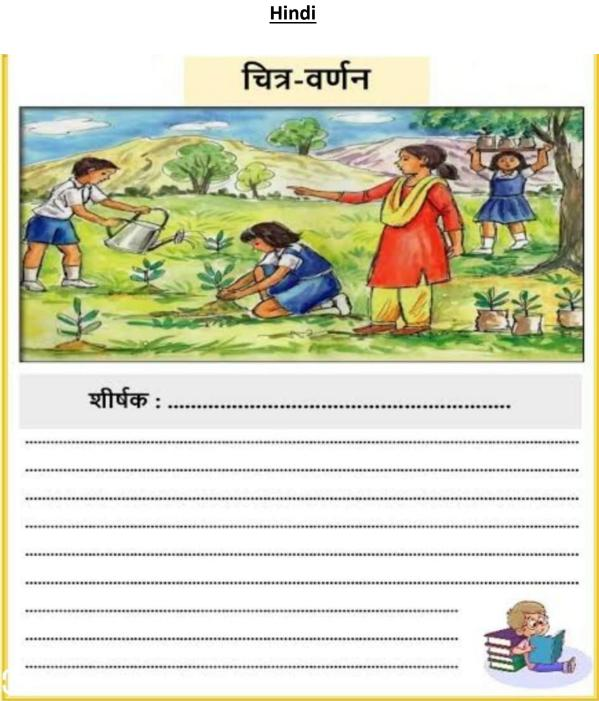


Identify the kinds of sentences and write down whether it is Assertive, Imperative, Interrogative or Exclamatory. Do this in your language notebook.




Fill in the blanks with appropriate words to make complete sentences. Do this in your language notebook.

1. Can you	me a pen?	
2	the window.	
3	the poor.	
4	smart you are!	



नीचे दिए गए चित्र को पहचानकर खाली स्थान में उत्तर लिखिए और चित्र में रंग भरिए :-

1.



- 1. यह एक है।
- 2. पेड़ हमें देता है।
- 3. यह हवा को करता है।
- 4. पेड़ों से हमें तरह-तरह के मिलते हैं।
- पेड़ हमारे हैं।

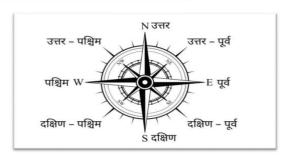
दिशाएँ

कंपास की सहायता से निर्धारित स्थान की सही दिशा बताइए। Write the correct direction of the places with the help of a compass.

यह राहुल है। कभी-कभी यह अपने निर्धारित स्थान पर पहुँचने के लिए रास्ता भूल जाता है।



कंपास की सहायता से राहुल को उसके निर्धारित स्थान पर पहुँचने के लिए सही दिशा बताने में उसकी मदद करें।



निर्भारित स्थान	सही दिशा
पाठशाला	
मंदिर	
नदी	
डाकघर	
अग्निशामक दल	
घर	
अस्पताल	
पार्क	

Maths

Activity 1 - Make a tree on A-4 size sheet with the help of different types of shapes.



Activity 2 -

Insert commas to separate the periods and enter the numbers on the place value chart.

	100	TC	C	TL	L	T TH	TH	н	т	0
	52165238		5,	s	1,	6	5,	S	3	8
(a)	53567695					,				
(b)	1527398									
(c)	760500831			-						
(d)	9587001		Ť							

Activity 3-

8-Digi	t Plus 8-Digit Additi	on (A)
fame:	Date:	Score:/15
94122692	19371284	44885232
+ 30160817	+ 48251008	+ 94352925
52685621	19397307	47615252
+ 87738461	+ 49639321	+ 98442322
28787153	18172479	79065360
+ 33565266	+ 25820185	+ 23220829
40189856	75972298	56878585
+ 85445971	+ 26788701	+ 63538868
58530791	14909018	49923858
+ 48207604	+ 44123048	+ 78410864

Science

ACTIVITY 1 - BE A WATER SAVIOUR

Water is a natural resource that we derive from the Earth. Without it, we would not be able to live! Imagine a world with no water at all. You wouldn't be able to drink, bathe, wash clothes and so on. Without clean water, other creatures, such as plants, animals, birds and ocean life would also get sick and die. Saving water is the need of the hour. Do you know that as kids you can play a big role in water conservation campaign?

In order to create awareness for saving water

Make two book marks on "Save Water" theme by your own imagination. Some ideas for bookmarks are given below:





ACTIVITY 2 -

Let's Go Green How exciting it is to see a plant growing when you grow it with your little hands! The hobby of gardening is good for health, fitness and recreation. It involves physical activity in open air. We get immense pleasure from the sight of flowers, plants, leaves and fruits. This summer, let's become gardeners and learn about some farming also.


- 1. Have fun growing a plant .You can grow a plant (herbs such as mint, coriander, lettuce, ornamental plants, air purifier plants etc.) in used coconut shells, discarded plastic bottles, jugs, broken coffee mugs etc.
- 2. Create a planter using any old can or plastic bottles and decorate with any recycled materials. Some of the examples are given below



ACTIVITY 3 –

Do the attached worksheet in the printout itself.

Earth Day Crossword Puzzle



Across

- 4. We have flowers, fruits, vegetables and other in our garden.
- 5. We live on planet _____.
- 6. Reduce, Reuse, _____.
 7. Together we can ____ the Earth.

Down


- 1. We need to ____ and take care of the Earth.

- 2. Dogs and cats are types of _____.
 3. Plants, trees and birds are a part of ____.
 7. The ___ is so bright I have to wear dark glasse.

Words: animals sun plants Earth love nature save recycle

SOCIAL STUDIES

- a) Name any 5 Indian Environmentalists and Write about their contribution and programmes launched by them to 'Save Environment '
- b) Do the following activities.
- c) Do all the given Work in A4 sheet paper.
 - National parks are natural reserves created to save our environment, with the help internet children
 will gather information about Jim Corbett national park in India and make a collage. They have to
 write interesting information along with pictures to make the collage.



GARBAGE DISPOSAL

- Collect information about the kind of waste produced in your house daily and how it is disposed off.
- Find out who collects it and what happens to it thereafter, problems faced at each step and suggest ways to tackle it.


Computer

- Q1. What is a computer environment?
- Q2. How many types of computing environment?
- Q3. Write five advantages of different computing environment

Use words from the box to complete the sentences.

	CPU	monitor	keyboard
hard	d drive	external hard drive	mouse
. A		_ is an output device that	displays information
in pictorio	of or text fo	orm	
. A		_ is an input device.	
. The		controls the motion of	a pointer in two
dimensio	ns in a gra	phical user interface (GUI)	
. A		_stores digital information	
. An		is a piece of equipmen	t that can be
connecte	ed to your	computer to increase its st	orage space. It is
portable.	and can	be moved between comp	uters.
. A		provides the instructions	and processing
		or a sector to startly the country	

Word Search Puzzle Computer Parts





General Knowledge

- 1. Paste leaves of medicinal plants on A4 size paper and write their uses also.
- 2. Do the attached worksheets in the printouts itself.

ENVIRONMENT

WORD SEARCH

Find the words listed below and mark them.

А	Р	L	А	N	т	E	к	L	R	м	E
		. 	-	- 447LS	-						_
N	0	С	E	А	N	P	I.	R	E	w	С
Т	L	2	F	o	R	E	s	Т	С	3	0
U	L	А	N	D	υ	J	w	Q	Y	L	s
R	U	В	В	ī	s	н	R	z	С	D	٧
v	т	н	1	J	А	K	E	м	L	L	s
Y	1	н	А	В	I	т	А	T	E	1	т
Р	0	Р	U	L	А	Ť	Ē	0	N	F	E
z	N	U	x	А	Q	E	R	F	G	E	м

- PLANT
- FOREST
- AIR
- POLLUTION
- HABITAT
- · LAND
- OCEAN
- RECYCLE
- WILDLIFE
- ECOSYSTEM
- RUBBISH
- POPULATION





Drag the terms next to the correct definitions.

conservation	natural resource	es	recycle
reuse		reduce	60
I. To make new products f	rom old products		
2. Things found in nature	used by living things		
3. To use less of somethin	9		
4. The wise or careful use	of natural resources		
5. To use something again	instead of throwing it	away	
Select 'yes' or 'no' to tel	I whether each item	conserves re	sources.

- 7. Turn off lights when not in use.
- 8. Take baths instead of quick showers.
- 9. Use cold water in the summers instead of hot water.

6. Stand in the refrigerator while drinking water.

- 10. Leave the water running while brushing your teeth.
- 11. Leave the light on until you return to the room.
- 12. Use a dryer instead of the clothesline.



ARE YOU SAVING THE WORLD OR HURTING IT?

- 2) Read and match.
- 1) Plant a tree
- 2) Recycle products
- 3) Ride a bike
- 4) Eat organic products
- 5) Save water
- 6) Cut trees
- 7) Use plastic bags
- 8) Pick up garbage
- 9) Have a bath
- 10) Turn off the lights

GOOD



RAD

WHAT THINGS ARE GOOD AND BAD FROM ACTIVITY 2?

GOOD		DAL	ii a	
	-02			
			-	